Development and Evaluation of Melt-in-Mouth Tablets of Metoclopramide Hydrochloride Using Novel Co-processed Superdisintegrants

M. K. LADOLA* AND A. B. GANGURDE

Department of Pharmaceutics, K. B. H. S. S. Trust's Institute of Pharmacy, Bhaygaon Road, Opp. Jajuwadi, Malegaon Camp, Malegaon, Nashik-423 105, India

Ladola and Gangurde: Melt-in-Mouth Tablets of Metoclopramide Hydrochloride

In the present investigation, a novel multifunctional co-processed superdisintegrants consisting of crospovidone and Kyron T-314 were fabricated by solvent evaporation method to develop melt-in-mouth tablets of metoclopramide hydrochloride with a view to enhance patient compliance by direct compression method. The simple physical blends and co-processed mixture of superdisintegrants were characterized for angle of repose, bulk density, tapped density, Carr's index, Hausner's ratio and compatibility studies by FTIR spectroscopy. Melt-in-mouth tablets of metoclopramide hydrochloride were prepared using the physical blends and co-processed mixture of superdisinterants and were evaluated for hardness, friability, in vitro disintegration time, in vitro dispersion time, wetting time, water absorption ratio, drug content, in vitro drug release and accelerated stability study at 40±2° temperature and 75±5% relative humidity. Among the tablets evaluated, formulation F-X prepared by adding co-processed superdisintegrants in ratio of 1:1 showed minimum in vitro dispersion time of 9.71±0.021 s, in vitro disintegration time of 5.70±0.117 s and higher amount of drug release of 99.695±0.29% at the end of 1 min. Formulation F-X was emerged as the overall best formulation based on drug release characteristics in pH 6.8 phosphate buffer compared with the tablets obtained from conventional method of manufacture as well as with marketed preparation. Analysis of drug release data indicated that formulation F-X followed first order kinetics. This study revealed that the coprocessed mixture of superdisintegrants have excellent flow properties, high compressibility, render low disintegration time to tablets and have better binding properties as compared to physical blends of superdisintegrants. These materials can be a good substitute for inert superdisintegrants, which are normally used in tablet manufacturing.

Key words: Direct compression, co-processed superdisintegrants, solvent-evaporation, crospovidone, Kyron T-314, metoclopramide hydrochloride, wetting time

Formulation of a convenient dosage form for administration and achievement of better patient compliance are the two most important criteria in novel drug delivery system^[1]. Oral route of administration is the most safer, convenient and economical to formulate solid dosage form. Tablet dosage form covers 80% of all dosage forms administered to humans and have got high popularity in terms of self-administration, manufacturing convenience, accurate dosing, pain avoidance and high stability as compared to liquid and injectable dosage forms^[2,3].

Formulation of certain active pharmaceutical ingredients can not be achieved adequately with the

use of single component excipient^[4]. Hence, excipients with multifunctional characteristics build into them, such as better flow, a minimum tendency for segregation, high compressibility, rapid disintegration ability and low/no moisture sensitivity have gained most acceptance in current pharmaceutical formulation development studies^[5]. The objective of co-processing is to provide the synergy of functionality improvement as well as to provide an excipient with multiple characteristics build into them^[6]. Co-processed excipients exhibited improved functionality as compared to their physical mixtures^[7]. One of the main objectives of the present study was to prepare co-processed superdisintegrants of crospovidone and Kyron T-314 which avoids the problem of segregation of individual superdisintegrants. The study was also

aimed to facilitate rapid disintegration of tablets in oral cavity without need of water and subsequent dissolution of active pharmaceutical ingredient to elicit quick onset of action. The reasons for selection of crospovidone are high capillary activity, pronounced hydration capacity and little tendency to form gels. Unique porous particle morphology facilitates wicking of liquid into the pores of the tablet and makes it suitable for direct compression^[8]. The reasons for selection of Kyron T-314 are very high swelling tendency of hydration either in contact with water or gastrointestinal fluids causing very fast disintegration without the lump formation. Thus coprocessing of two superdisintegrants with wicking and swelling properties leads to the rapid disintegration of tablets in contact with saliva within few seconds and also serves as a multifunctional excipient^[9]. The coprocessed superdisintegrants were prepared by solvent evaporation method.

MATERIALS AND METHODS

Metoclopramide hydrochloride BP, crospovidone USP-NF, polyvinylpyrrolidone BP (PVP K30), mannitol BP and aspartame were gift samples from Lincoln Pharmaceuticals Limited, Ahmedabad, Gujarat. Direct compressible microcrystalline cellulose NF (Flocel 102) was a gift sample from Gujarat Microwax Pvt. Ltd., Ahmedabad, Gujarat. Kyron T-314 (polacrillin potassium) was a gift sample from Corel Pharm Chem, Ahmedabad, Gujarat. Trusil orange was a gift sample from Medley Pharmaceuticals Limited, Vapi, Gujarat. All other chemicals and reagents used were of analytical reagent grade.

Preparation of co-processed superdisintegrants:

The co-processed superdisintegrants were prepared by solvent evaporation method. A blend of crospovidone and Kyron T-314 (in the ratio of 1:1, 1:2 and 2:1) was added to 10 ml of isopropyl alcohol. The contents of the beaker (250 ml capacity) were stirred on a magnetic stirrer. The temperature was maintained between 65° to 70°, and stirring was continued till most of isopropyl alcohol evaporated. The wet coherent mass was granulated through #60-sieve. The wet granules were dried in a hot air oven at 60° for 20 min. The dried granules were sifted on #60-sieve and stored in air tight container till further use^[10]. The prepared mixture was evaluated for flow properties and polymer-polymer compatibility studies such as FTIR study.

Flow property:

Table 1 shows the parameters associated with flow of physical blend and co-processed mixture of crospovidone and Kyron T-314. For the measurement of angle of repose, a glass funnel was secured with its tip at a given height (h) above a piece of graph paper placed on a horizontal surface. Powder was poured through the funnel until the apex of the conical pile touched the tip of the funnel. The angle of repose was calculated with the formula $\theta = \tan^{-1} h/r$, where θ is the angle of repose and r is the radius of the conical pile. The bulk density was determined as the ratio of weight to the volume of sample. The tapped density was determined as the ratio of weight to the volume of sample after tapping a measuring cylinder for 100 times on an Electrolab Tap density tester. The percentage compressibility (Carr's index) was calculated as 100 times the ratio of the difference between the tapped density and bulk density to the tapped density. Hausner ratio is equal to the ratio of the tapped density to bulk density^[11].

Drug-excipient compatibility study:

Fourier Transform Infra Red (FTIR) spectral data were taken on a Shimadzu (model FTIR-8700) spectrophotometer to find out integrity and chemical stability of the superdisintegrants. FTIR spectra of the crospovidone, Kyron T-314, physical blend and co-processed mixture of superdisintegrants in ratio of 1:1 were obtained. An FTIR spectrum of drug with physical blend and co-processed mixture of superdisintegrants was also recorded. All the samples were crushed with potassium bromide to get pellets at 1 ton/cm². Spectral scanning was done in the range between 4000-500 cm⁻¹.

Preparation of melt-in-mouth tablets by direct compression method:

All the ingredients (except granular directly compressible excipient) were passed through #60-sieve separately. Then the ingredients were weighed and mixed in geometrical order and compressed into tablets of 100 mg using 6 mm round flat punches on a Rimek mini press 1 (Karnavati). The composition of tablet is presented in Table 2. The punches and die were lubricated with a small amount of magnesium stearate using a cotton swab preceding compression.

Measurement of tablet breaking force (hardness) and friability:

Hardness of the tablet, which is the force applied across the diameter of the tablet to break a tablet into

Parameters	Crospovidone	Kyron	F	Physical blend	Co-processed blends				
	(A)	T-314 (B)	1A: 1B	1A: 2B	2A: 1B	1A: 1B	1A: 2B	2A: 1B	
Bulk density* (g/ml)±SD	0.306±0.003	0.844±0.056	0.508±0.006	0.513±0.013	0.508±0.006	0.419±0.005	0.422±0.005	0.413±0.004	
Tapped density* (g/ml)±SD	0.359±0.003	0.958±0.092	0.545±0.008	0.561±0.024	0.571±0.016	0.437±0.005	0.441±0.005	0.437±0.005	
Angle of repose* (°)±SD	26.026±1.777	30.439±4.392	24.679±1.291	27.641±0.728	28.037±1.360	27.216±0.744	27.514±0.302	27.122±0.450	
Carr's index* (%)±SD	14.846±1.456	11.370±3.027	6.779±1.391	8.566±1.721	11.055±1.632	4.191±0.076	4.235±0.076	6.201±0.182	
Hausner's ratio*±SD	1.172±0.683	1.126±0.032	1.072±0.015	1.093±0.020	1.124±0.020	1.044±0.001	1.044±0.001	1.066±0.001	
Inference	Good	Fair to passable	Good	Good	Good	Good	Good	Good	

SD: Standard deviation for n=3 observations

TABLE 2: FORMULATIONS OF METOCLOPRAMIDE HYDROCHLORIDE MELT-IN-MOUTH TABLETS FOR BATCHES FROM F-VII TO F-XIII

Ingredients (mg/tablet)	F-I	F-II	F-III	F-IV	F-V	F-VI	F-VII (1:1)	F-VIII (1:2)	F-IX (2:1)	F-X (1:1)	F-XI (1:2)	F-XII (2:1)	F-XIII
Metoclopramide hydrochloride	10.0	10.0	10.0	10.0	10.0	10.0	10.0	10.0	10.0	10.0	10.0	10.0	10.0
Crospovidone (A)	1.0	2.0	3.0	-	-	-	-	-	-	-	-	-	-
Kyron T-314 (B)	-	-	-	1.0	2.0	3.0	-	-	-	-	-	-	-
Physical mixture	-	-	-	-	-	-	1.0	1.5	1.5	-	-	-	-
Co-processed mixture	-	-	-	-	-	-	-	-	-	1.0	1.5	1.5	-
PVP-K-30	1.0	1.0	1.0	1.0	1.0	1.0	1.0	1.0	1.0	1.0	1.0	1.0	1.0
Talc	0.5	0.5	0.5	0.5	0.5	0.5	0.5	0.5	0.5	0.5	0.5	0.5	0.5
Magnesium stearate	0.5	0.5	0.5	0.5	0.5	0.5	0.5	0.5	0.5	0.5	0.5	0.5	0.5
Aspartame	2.0	2.0	2.0	2.0	2.0	2.0	2.0	2.0	2.0	2.0	2.0	2.0	2.0
Trusil Orange	1.0	1.0	1.0	1.0	1.0	1.0	1.0	1.0	1.0	1.0	1.0	1.0	1.0
Mannitol	10.0	10.0	10.0	10.0	10.0	10.0	10.0	10.0	10.0	10.0	10.0	10.0	10.0
MCC (q.s.)	100	100	100	100	100	100	100	100	100	100	100	100	100

1:1 indicates 1 part of crospovidone and 1 part of Kyron T-314, 1:2 indicates 1 part of crospovidone and 2 part of Kyron T-314 and 2:1 indicates 2 part of crospovidone and 1 part of Kyron T-314, PVP: polyvinylpyrrolidone, MCC: microcrystalline cellulose

halves, was measured using a Pfizer tablet hardness tester. Tablet's friability was measured using Roche friabilator (USP) at 25 rpm for 4 min^[12].

Measurement of *in vitro* disintegration time and dispersion time:

The *in vitro* disintegration time was measured using an IP 2007 disintegration test apparatus, with distilled water at $37\pm2^{\circ}$ temperature. The *in vitro* dispersion time was measured by dropping a tablet in a glass cylinder containing 10 ml of Sorenson's buffer (pH 6.8) maintained at $37\pm0.5^{\circ}$ temperature^[12].

Wetting time and water absorption ratio:

A piece of tissue paper folded twice was placed in a small petridish (i.d.=6.5 cm) containing 6 ml of Sorenson's buffer (pH 6.8). A tablet was placed on the paper and the time required for complete wetting was measured. It was noted as wetting time. The water absorption ratio, R, was determined using the formula- $R=((Wa-Wb)/Wb)\times100$, where Wb is the weight of the tablet before water absorption and Wa is the weight of the tablet after water absorption^[13].

Drug content uniformity:

Ten tablets were weighed and pulverized to a fine powder. A quantity of powder equivalent to 10 mg of metoclopramide hydrochloride was extracted in pH 6.8 phosphate buffer solution and the liquid was filtered through 0.22 μ m whatman filter paper. After appropriate dilution of the filtered solution, the drug content was determined at 272 nm using a UV/Vis spectrophotometer (LabIndia 3000⁺)^[14].

In vitro drug release study and comparison with marketed tablet:

In vitro dissolution test was performed according to USP 31, 2008; Type II dissolution apparatus (Electrolab, model TDT-08L) fitted with a paddle rotating at 50 rpm using 900 ml of simulated salivary fluid pH 6.8 solution maintained at $37\pm0.5^{\circ}$. At a predetermined time interval, 5 ml samples were withdrawn, filtered through a 0.22 µm whatman filter paper to analyze for drug content at 272 nm using a UV/Vis spectrophotometer (LabIndia 3000⁺). In vitro drug release study was performed on tablet formulations from F-I to F-XIII. The standardized formulation F-X was compared with commercial conventional marketed tablets for percentage metoclopramide hydrochloride dissolved. Cumulative percent drug released was calculated and kinetic study models like zero-order and first-order were applied^[15].

Stability studies:

The tablets of the formulation F-X were subjected to accelerated stability studies by storing the tablets in plastic zip bags at $40\pm2^{\circ}$ temperature and $75\pm5\%$ relative humidity (RH) for 3 months. Stability study was performed in programmable environmental test chamber (REMI). Stability study was conducted as per ICH guidelines. At intervals of 1 month, the tablets were visually examined for any physical changes and evaluated for *in vitro* drug release studies^[16].

RESULTS AND DISCUSSION

Co-processed superdisintegrants were prepared by incorporating one superdisintegrants into the particle structure of another using solvent evaporation method. The co-processed superdisintegrants were evaluated for their flow and compression properties in comparison with physical mixture of superdisintegrants. The flow properties were graded as per the USP specifications^[15]. Table 1 shows the flow property of crospovidone, Kyron T-314, their physical blends and co-processed mixtures with USP specifications. The angle of repose of co-processed superdisintegrants was found be $<30^{\circ}$ which indicates good flow. The value of Carr's index between 5-15% indicates excellent flow. Hausner's ratio in the range of 1.00-1.11 indicates excellent flow as per the USP specifications. This is achieved predominantly because of solvent evaporation method. FTIR studies showed the presence of characteristic peak of C=O stretching of amide of crospovidone at 1685.48 cm⁻¹ in the physical and co-processed blend, thereby indicating that there is no interaction between the two superdisintegrants (fig. 1).

Melt-in-mouth tablets each containing 10 mg of metoclopramide hydrochloride were prepared by direct compression method employing crospovidone, Kyron T-314, physical blend and co-processed mixture of both the superdisintegrants in different ratios (1:1, 1:2 and 2:1). Directly compressible excipients, Flocel 102 and mannitol were used as diluents to enhance mouth feel. A total of thirteen formulations were designed and evaluated including control

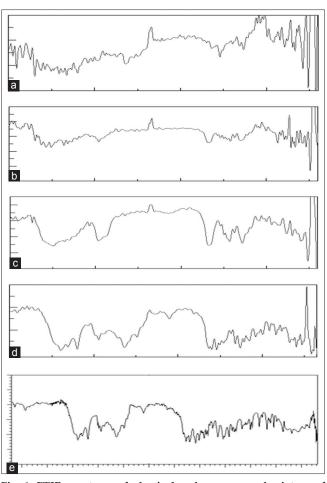


Fig. 1: FTIR spectrum of physical and co-processed mixture of polymer and their comparisons with drug. (a) Physical mixture of crospovidone and Kyron T-314 (1:1), (b) co-processed mixture of crospovidone and Kyron T-314 (1:1), (c) physical mixture of crospovidone and Kyron T-314 (1:1) with metoclopramide hydrochloride, (d) co-processed mixture of crospovidone and Kyron T-314 (1:1) with metoclopramide hydrochloride, (e) FTIR spectrum of pure drug metoclopramide hydrochloride.

formulation without superdisintegrants and also compared with the marketed preparation (Table 2). All the tablet formulations were evaluated for flow property and compression characteristics. The flow prpoperties were shown in Table 3. The angle of repose for blends was found to be 25-35° and Carr's index of 5-21% indicates good flow. Hausner's ratio in the range of 1.08-1.19 indicates good flow property. The result of flow property of formulations indicates that the blends were free flowing.

The prepared tablets were evaluated for physical parameters such as hardness, thickness, diameter, friability, weight variation, *in vitro* dispersion time, *in vitro* disintegration time, wetting time and water absorption ratio. Table 4 and 5 depicts all the tablet parameters evaluated. The thickness of the prepared

tablets was found to be in the range of 3.562±0.004 to 3.602±0.008 mm, while the weight of all the tablets was found to be in the range of 99.45±2.19 to 105.30±1.38 mg. Since mechanical integrity is of paramount importance in successful formulation of melt-in-mouth tablets, the hardness of the tablets was found to be in the range of 3.20 ± 0.141 to 4.04±0.167 kg/cm². Friability was observed between 0.246±0.002 to 0.652±0.002%, which was below 1% indicating sufficient mechanical strength of the prepared tablets. Wetting time and water absorption ratio which is an important criteria for understanding the capacity of superdisintegrants to swell in the presence of little amount of water was found to be in the range of 10.77±0.025 to 26.76±0.082 s and 76.588±0.999 to 102.474±0.565%, respectively. Results of wetting time and water absorption ratio determined are tabulated in Table 4 and 5. Disintegration time is of much importance in formulation of melt-inmouth tablets which was found to be in the range of 5.70 ± 0.117 to 12.05 ± 0.065 s for formulated tablets. It was observed that the tablets with shortest wetting time showed minimum disintegration time. Comparison between wetting time and in vitro dispersion time of all the prepared formulations is shown in fig. 2. The tablets containing co-processed superdisintegrants (in a ratio of 1:1) showed faster disintegration than tablets containing crospovidone alone, Kyron T-314

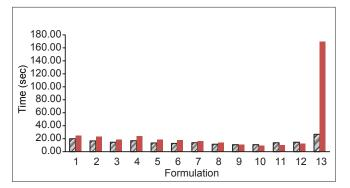


Fig. 2: Comparison between wetting time and *in vitro* dispersion time of formulations F-I to F-XIII. ☑ Wetting time, ■ dispersion time.

alone and their physical blends. As seen from Table 4 and 5, all the tablets subjected to uniformity of drug content revealed the tablets to contain metoclopramide hydrochloride equivalent to metoclopramide between 98.055 ± 0.555 to $100.740\pm0.698\%$ of the labelled claim.

In vitro dissolution studies on all the prepared metoclopramide hydrochloride melt-in-mouth tablets were performed in pH 6.8 phosphate buffer solution. The cumulative percent drug released from formulation F-X was compared with the tablets obtained from conventional method of manufacture as well as with commercial conventional formulation (CCF) (figs. 3 and 4). In comparison to direct compression tablets containing the physical blends of crospovidone and Kyron T-314, a faster drug release was observed from the tablets made from coprocessed superdisintegrants which might be attributed to increased porosity. In order to describe the kinetics of the release process of drug in all the prepared formulations, zero-order and first-order rate equations were used. Zero-order rate equation describes the one whose rate is independent of the concentration of drug undergoing reaction, while the first-order rate equation describes the one whose rate is directly proportional to the concentration of drug undergoing reaction. It is evident from Table 6, that a linear relationship was

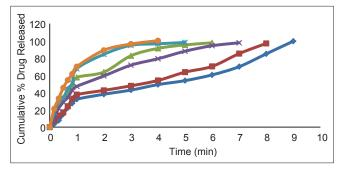


Fig. 3: Comparative cumulative drug release from formulations F-I to F-VI.

→ Formulation F-I, → Formulation F-II, → Formulation F-III, → Formulation F-IV, → Formulation F-VI.

TABLE 3: EVALUATION OF PHYSICAL PROPERTIES OF POWDER BLENDS OF MELT-IN-MOUTH TABLETS FORMULATIONS F-I TO F-XIII BEFORE DIRECT COMPRESSION

Evaluated		Formulation code											
Parameters	F-I	F-II	F-III	F-IV	F-V	F-VI	F-VII	F-VIII	F-IX	F-X	F-XI	F-XII	F-XIII
Bulk density (g/ml)	0.500	0.513	0.500	0.513	0.500	0.513	0.526	0.513	0.500	0.513	0.500	0.526	0.500
Tapped density (g/ml)	0.571	0.588	0.555	0.555	0.588	0.571	0.571	0.571	0.555	0.588	0.606	0.588	0.625
Angle of repose ($^{\circ}$)	29.17	24.94	29.05	25.04	28.09	25.35	27.86	25.78	29.62	25.14	27.86	29.28	32.51
Carr's index (%)	12.43	12.75	9.91	7.57	14.96	10.16	7.88	10.16	9.91	12.75	17.49	10.54	20.00
Hausner's ratio	1.14	1.14	1.11	1.08	1.17	1.11	1.08	1.11	1.11	1.14	1.21	1.12	1.25

TABLE 4: EVALUATION PARAMETERS OF METOCLOPRAMIDE HYDROCHLORIDE MELT-IN-MOUTH TABLETS FORMULATIONS F-I TO F-VI

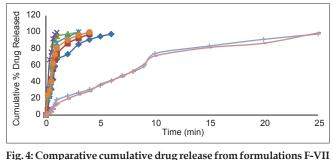
Parameters	Formulation code									
	F-I	F-II	F-III	F-IV	F-V	F-VI				
Weight variation (mg) ±SD	103.30±1.128	103.35±1.039	103.75±1.292	105.30±1.380	103.65±1.424	101.25±1.860				
Hardness* (kg) ±SD	3.20±0.141	3.84±0.089	4.00±0.141	3.96±0.167	4.04±0.167	3.36±0.089				
Thickness* (mm) ±SD	3.576±0.005	3.582±0.004	3.598±0.008	3.598±0.004	3.602±0.008	3.594±0.005				
Diameter* (mm) ±SD	6.026±0.005	6.028±0.004	6.022±0.008	6.026±0.005	6.024±0.005	6.026±0.008				
Friability (%) ±SD	0.246±0.002	0.338±0.004	0.385±0.002	0.284±0.002	0.384±0.002	0.288±0.001				
In vitro dispersion time* (sec) ±SD	24.66±0.292	23.37±0.031	18.68±0.041	23.79±0.021	18.71±0.040	17.76±0.112				
Wetting time* (sec) ±SD	19.94±0.890	16.61±0.242	14.54±0.262	16.88±0.479	13.45±0.339	12.73±0.481				
Water absorption ratio* (%) ±SD	76.58±0.999	86.31±1.531	92.68±1.992	92.64±1.558	97.15±1.295	96.48±2.019				
In vitro disintegration time* (sec) ±SD	12.05±0.065	11.06±0.063	10.07±0.027	08.81±0.017	08.65±0.021	08.65±0.034				
Drug content (%) ±SD	99.07±1.122	98.98±0.578	99.26±0.892	98.15±0.698	99.16±0.555	100.27±0.555				

SD: Standard deviation for n=6 observations

TABLE 5: EVALUATION PARAMETERS OF METOCLOPRAMIDE HYDROCHLORIDE MELT-IN-MOUTH TABLETS FORMULATIONS F-I TO F-XIII

Parameters							
	F-VII	F-VIII	F-IX	F-X	F-XI	F-XII	F-XIII
Weight variation	101.85±1.136	100.10±1.071	100.05±1.316	100.65±2.007	99.45±2.187	100.15±1.598	101.80±1.005
(mg) ±SD							
Hardness* (kg) ±SD	3.56±0.089	3.76±0.089	3.80±0.141	3.64±0.089	3.80±0.141	3.86±0.089	3.84±0.167
Thickness* (mm) ±SD	3.592±0.008	3.578±0.004	3.576±0.005	3.574±0.008	3.562±0.004	3.574±0.008	3.584±0.005
Diameter* (mm) ±SD	6.022±0.008	6.028±0.004	6.024±0.008	6.022±0.008	6.028±0.004	6.024±0.008	6.028±0.004
Friability (%) ±SD	0.392±0.001	0.447±0.002	0.652±0.002	0.500 ± 0.002	0.462±0.002	0.555±0.004	0.395±0.002
In vitro dispersion time* (sec) ±SD	16.68±0.035	14.02±0.036	11.20±0.033	09.71±0.021	10.49±0.037	12.28±0.034	169.90±0.375
Wetting time* (sec) ±SD	13.79±0.124	11.48±0.036	10.77±0.025	10.79±0.315	13.5±0.108	14.54±0.056	26.76±0.082
Water absorption ratio* (%) ±SD	94.12±0.649	93.22±1.241	96.58±0.499	100.24±2.772	102.47±0.565	93.95±1.506	79.53±0.671
In vitro disintegration time* (sec) ±SD	08.22±0.016	08.12±0.017	07.66±0.026	05.70±0.117	06.40±0.013	06.64±0.018	139.0±0.483
Drug content (%) ±SD	98.05±0.555	99.72±0.555	99.07±0.578	99.62±0.699	100.74±0.698	100.37±0.69	98.240±0.42

SD: Standard deviation for *n*=6 observations



Formulation F-VII, → Formulation F-VII, → Formulation F-VII, → Formulation F-XI, → Formulation F-XI, → Formulation F-XI, → Formulation F-XII, → Formulation F-XII and → Formulation CCF.

obtained with 'r' (correlation coefficient) value close to unity and higher than 'r' value obtained from the zero-order rate equation. This indicates that the drug release process is first order in nature. Accelerated stability studies of the prepared formulations indicated that there are no significant changes in drug content and *in vitro* dispersion time at the end of 3 months period (P < 0.05).

TABLE 6: KINETIC DATA OF METOCLOPRAMIDE HYDROCHLORIDE MELT-IN-MOUTH TABLETS FORMULATIONS F-I TO F-XIII AND CCF

Formulation	r	-*
code	Zero order plot	First order plot
F-I	0.9737	-0.7698
F-II	0.9758	-0.8941
F-III	0.9421	-0.9955
F-IV	0.9542	-0.9827
F-V	0.8985	-0.9922
F-VI	0.9049	-0.9735
F-VII	0.8714	-0.9908
F-VIII	0.8390	-0.9891
F-IX	0.7036	-0.9696
F-X	0.9316	-0.9989
F-XI	0.3437	-0.9470
F-XII	0.8379	-0.3949
F-XIII	0.9567	-0.9815
CCF	0.9564	-0.9371

 r^* is correlation coefficient, CCF: commercial conventional formulation

Tablets formulated using a combination of coprocessed crospovidone (A) and Kyron T-314 (B) (1:1) as superdisintegrants (formulation F-X) had shown shortest disintegration time and very fast dissolution profile. Undoubtedly, all the formulations showed very short disintegration time, apart from fulfilling all compendial and other standard specifications, and exhibited faster release rates of metoclopramide hydrochloride.

ACKNOWLEDGEMENTS

The authors thank the Lincoln Pharmaceuticals Limited, Ahmedabad for providing gift samples of metoclopramide hydrochloride, crospovidone, polyvinylpyrrolidone and mannitol. The authors would also like to thank Corel Pharm Chem, Ahmedabad for gifting Kyron T-314. The authors are also grateful to Gujarat Microwax Pvt. Ltd., Ahmedabad for providing gift sample of microcrystalline cellulose.

REFERENCES

- Tiwari G, Pathak A, Goyal R, Jadaun CS, Shivhare R, Sharma K. Fast dissolving tablets: A novel approach to drug delivery. World J Pharm Res 2012;1:478-99.
- Gohel MC, Patel TM, Parikh RK, Parejiya PB, Barot BS, Ramkishan A. Exploration of novel co-processed multifunctional diluents for the development of tablet dosage form. Indian J Pharm Sci 2012;74:381-6.
- Banker GS, Anderson NR. Tablets. In: Lachman L, Lieberman HA, Kaning JL, editors. The theory and practice of industrial pharmacy. 3rd ed. Philadelphia, PA: Lea and Febiger; 1986. p. 293-345.
- Block LH, Moreton RC, Apte SP, Wendt RH, Munson EJ, Creekmore JR, *et al.* Co-processed excipients. In: Pharmacopoeial forum. vol. 35. Maryland, USA: United States Pharmacopoeia Convention Inc; 2009. p. 1026-8.
- 5. Danish M, Kottke MK. Pediatric and Geriatric aspects of Pharmaceutics. In: Banker GS, Rhodes CT, editors. Modern

Pharmaceutics. 4th ed. New York: Marcel Dekker; 2005. p. 667-94.

- Masareddy R, Kokate A, Shah V. Development of Orodispersible Tizanidine HCl tablets using spray dried co-processed excipient bases. Indian J Pharm Sci 2011;73:392-6.
- Jacob S, Shirwaikar AA, Joseph A, Srinivasan KK. Novel co-processed excipients of mannitol and microcrystalline cellulose for preparing fast dissolving tablets of glipizide. Indian J Pharm Sci 2007;69:633-9.
- 8. Bala R, Khanna S, Pawar P. Polymers in fast disintegrating tablets: A review. Asian J Pharm Clin Res 2012;5:8-14.
- Augsburger LL, Hahm HA, Brzeczko AW, Shah V. Superdisintegrants: Characterization and function. In: Swarbrick J, Boylan JC, editors. Encyclopedia of pharmaceutical technology. 2nd ed. New York: Marcel dekker Inc; 2002. p. 2623-38.
- Gohel MC, Parikh RK, Brahmbhatt BK, Shah AR. Preparation and assessment of novel co-processed superdisintegrant consisting of crospovidone and sodium starch glycolate: A technical note. AAPS Pharmscitech 2007;8:E1-7.
- 11. Carr R. Evaluating flow property of solids. Chem Eng 1965;72:163-8.
- Gandhi PP, Vaidhya KA, Shelake GT, Yadav JD, Kulkarni PR. Formulation and evaluation of metformin hydrochloride fast disintegrating tablets by using polacrillin potassium NF from different sources as superdisintegrants. Int J Pharm Pharm Sci 2010;2:55-7.
- Swathi S, Neeharika V, Lakshmi PK. Formulation and evaluation of fast dissolving tables of freely and poorly soluble drug with natural and synthetic superdisintegrants. Drug Invention Today 2011;3:250-6.
- Shirsand SB, Ramani RG, Swamy PV. Novel co-processed superdisintegrants in the design of fast dissolving tablets. Int J Pharm Bio Sci 2010;1:1-12.
- The United States Pharmacopoeia-31/National Formulary-26. Asian Edition; Rockville, MD: US Pharmacopoeial Convention. Inc; 2008. p. 2692-3.
- 16. Shirsand SB, Sarasija S, Jodhana LS, Swamy PV. Formulation design and optimization of fast disintegrating Lorazepam tablets by effervescent method. Indian J Pharm Sci 2010;72:431-6.

Accepted 21 August 2014 Revised 18 August 2014 Received 7 October 2013 Indian J Pharm Sci 2014;76(5):423-429